

DAILY SPICES REPORT

21 Feb 2025

- JEERA
- DHANIYA
- TURMERIC



Kedia Stocks & Commodities Research Pvt. Ltd.



Research Advisory | White Labelling | Digital Marketing

Daily Spices Update

21 Feb 2025

NCDEX Future Market Update

Commodity	Expiry	Open	High	Low	Close	% Change
TURMERIC	17-Apr-25	12,968.00	13,260.00	12,758.00	13,208.00	1.85
TURMERIC	20-May-25	12,806.00	13,100.00	12,606.00	13,082.00	2.33
JEERA	20-Mar-25	21,160.00	21,290.00	20,755.00	21,200.00	0.28
JEERA	17-Apr-25	20,550.00	20,795.00	20,370.00	20,695.00	0.17
DHANIYA	17-Apr-25	8,234.00	8,294.00	8,200.00	8,282.00	0.71
DHANIYA	20-May-25	8,242.00	8,350.00	8,242.00	8,318.00	0.65

Spot Market Update

Commodity	Place	Price	% Chg
Jeera	उंझा	21,171.60	-0.93
Jeera	जोधपुर	22,200.00	0
Dhaniya	गोंडल	7,705.05	-0.84
Dhaniya	कोटा	7,867.20	-0.44
Turmeric (Unpolished)	निजामाबाद	12,434.60	1.64
Turmeric (Farmer Polished)	निजामाबाद	13,156.30	1.02

Currency Market Update

KEDIA ADVISORY

Currency	Country	Rates
USDINR	India	86.53
USDCNY	China	7.26
USDBDT	Bangladesh	120.94
USDHKD	Hongkong	7.77
USDMYR	Malaysia	4.42
USDAED	UAE	3.67
EURUSD	Europe	1.05

Open Interest Snapshot

Commodity	Expiry	% Change	% Oi Change	Oi Status
TURMERIC	17-Apr-25	1.85	0.76	Fresh Buying
TURMERIC	20-May-25	2.33	-3.23	Short Covering
JEERA	20-Mar-25	0.28	-0.11	Short Covering
JEERA	17-Apr-25	0.17	6.48	Fresh Buying
DHANIYA	17-Apr-25	0.71	0.14	Fresh Buying
DHANIYA	20-May-25	0.65	14.08	Fresh Buying

OI & Volume Chart



in @kediaadvisory



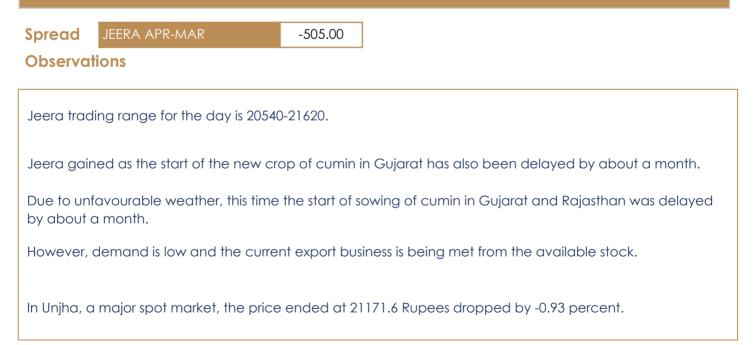


KEDIA ADVISORY

Technical Snapshot



BUY JEERA MAR @ 21000 SL 20700 TGT 21300-21500. NCDEX




Trading Levels

Commodity	Expiry	Close	R2	R1	PP	S1	S2
JEERA	20-Mar-25	21,200.00	21620.00	21410.00	21080.00	20870.00	20540.00
JEERA	17-Apr-25	20,695.00	21040.00	20870.00	20620.00	20450.00	20200.00

Disclaimer: https://tinyurl.com/KediaDisclaimer











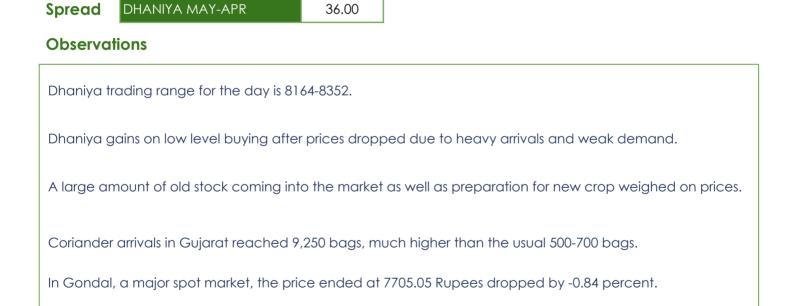
Dhaniya 21 Feb 2025

KEDIA ADVISORY

Technical Snapshot



BUY DHANIYA APR @ 8250 SL 8150 TGT 8350-8450. NCDEX




Trading Levels

Commodity	Expiry	Close	R2	R1	PP	S1	S2
DHANIYA	17-Apr-25	8,282.00	8352.00	8316.00	8258.00	8222.00	8164.00
DHANIYA	20-May-25	8,318.00	8412.00	8366.00	8304.00	8258.00	8196.00

Disclaimer: https://tinyurl.com/KediaDisclaimer









Page No. 4

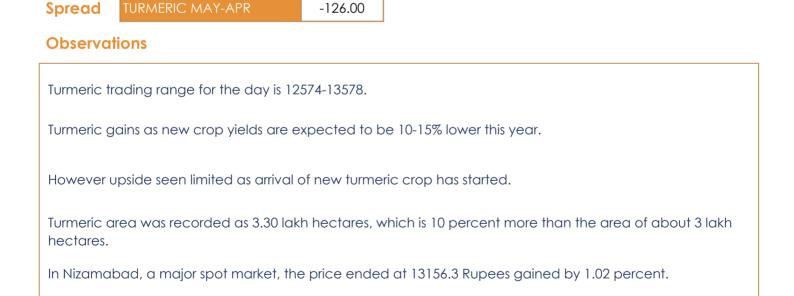
Turmeric 21 Feb 2025

KEDIA ADVISORY

Technical Snapshot



BUY TURMERIC APR @ 13100 SL 12900 TGT 13350-13500. NCDEX




Trading Levels

Commodity	Expiry	Close	R2	R1	PP	S 1	S2
TURMERIC	17-Apr-25	13,208.00	13578.00	13394.00	13076.00	12892.00	12574.00
TURMERIC	20-May-25	13,082.00	13424.00	13254.00	12930.00	12760.00	12436.00

Disclaimer: https://tinyurl.com/KediaDisclaimer







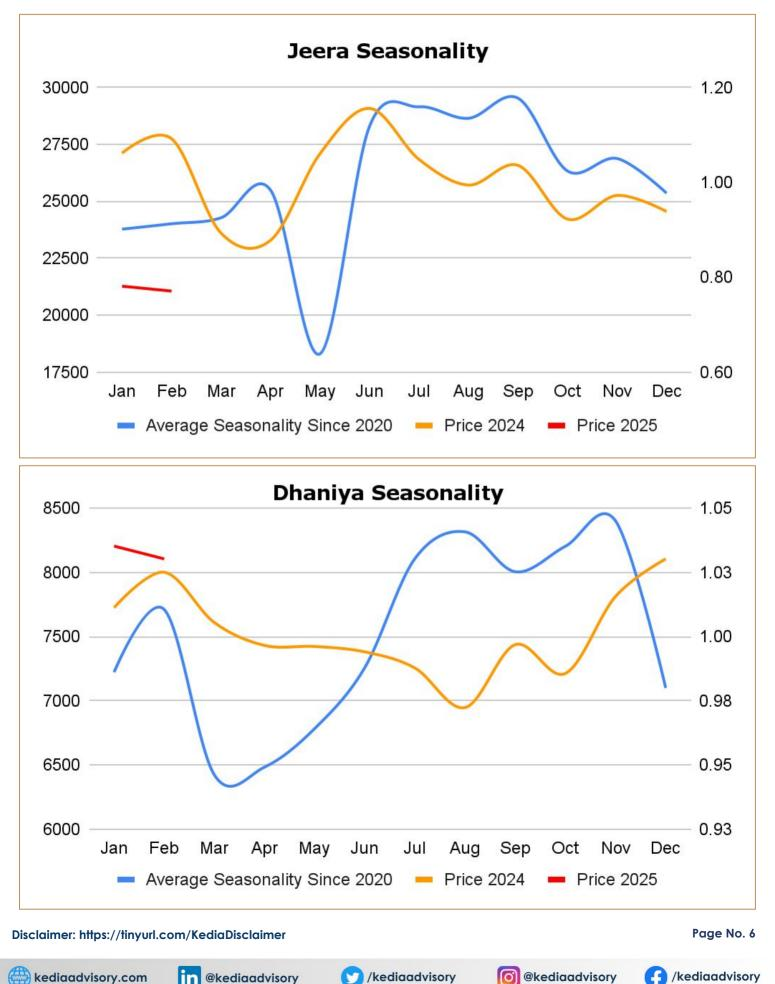




Seasonality

21 Feb 2025

KEDIA ADVISORY

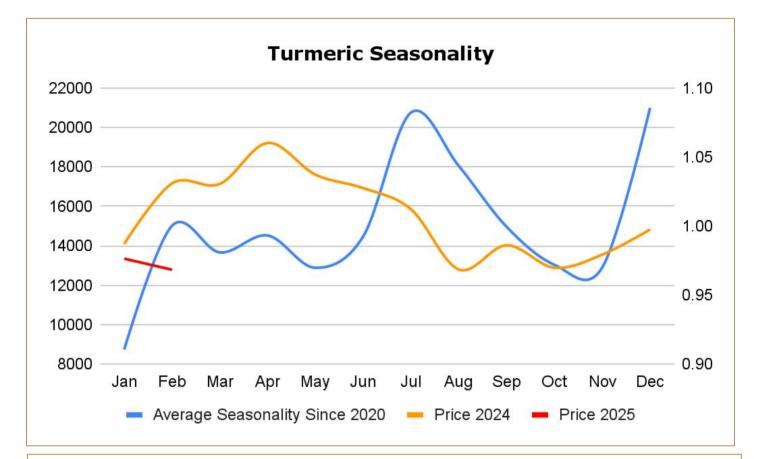


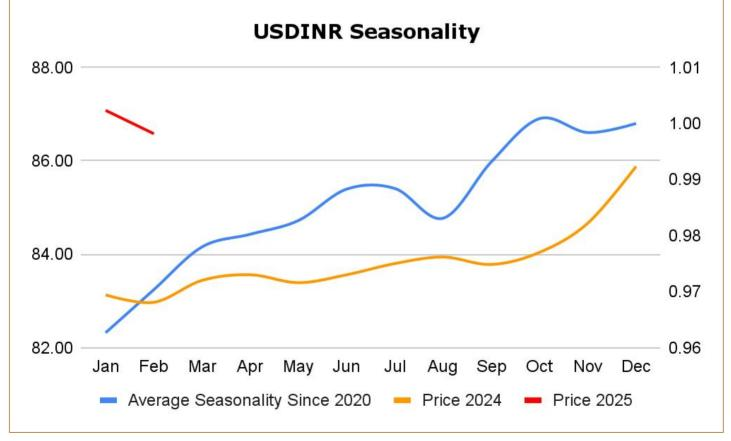
in @kediaadvisory

21 Feb 2025

Seasonality

KEDIA ADVISORY





/kediaadvisory

Disclaimer: https://tinyurl.com/KediaDisclaimer

in @kediaadvisory

kediaadvisory.com

Page No. 7

/kediaadvisory

(i) @kediaadvisory

KEDIA ADVISORY

This Report is prepared and distributed by Kedia Stocks & Commodities Research Pvt Ltd. Our SEBI REGISTRATION NUMBER - INH000006156. for information purposes only. The recommendations, if any, made herein are expressions of views and/or opinions and should not be deemed or construed to be neither advice for the purpose of purchase or sale through KSCRPL nor any solicitation or offering of any investment /trading opportunity. These information/opinions/ views are not meant to serve as a professional investment guide for the readers. No action is solicited based upon the information provided herein. Recipients of this Report should rely on information/data arising out of their own investigations. Readers are advised to seek independent professional advice and arrive at an informed trading/investment decision before executing any trades or making any investments. This Report has been prepared on the basis of publicly available information, internally developed data and other sources believed by KSCRPL to be reliable. KSCRPL or its directors, employees, affiliates or representatives do not assume any responsibility for or warrant the accuracy, completeness, adequacy and reliability of such information/opinions/ views. While due care has been taken to ensure that the disclosures and opinions given are fair and reasonable, none of the directors, employees, affiliates or representatives of KSCRPL shall be liable for any direct, indirect, special, incidental, consequential, punitive or exemplary damages, including lost profits arising in any way whatsoever from the information/opinions/views contained in this Report. The possession, circulation and/or distribution of this Report may be restricted or regulated in certain jurisdictions by appropriate laws. No action has been or will be taken by KSCRPL in any jurisdiction (other than India), where any action for such purpose (s) is required. Accordingly, this Report shall not be possessed, circulated and/ or distributed in any such country or jurisdiction unless such action is in compliance with all applicable laws and regulations of such country or jurisdiction. KSCRPL requires such a recipient to inform himself about and to observe any restrictions at his own expense, without any liability to KSCRPL. Any dispute arising out of this Report shall be subject to the exclusive jurisdiction of the Courts in India.

DISCLAIMER

201 Int 11 11 11

KEDIA ADVISORY

KEDIA STOCKS & COMMODITIES RESEARCH PVT LTD

Mumbai, India SEBI REGISTRATION NUMBER - INH000006156 For more details, please contact: +91 93234 06035 / 96195 51022 Email: info@kediaadvisory.com

Regd.Off.: 1, 2, 3 & 4, 1st Floor, Tulip Bldg, Flower Valley Complex, Khadakpada Circle, Kalyan-(W), Mumbai-421301